
## product specification quadruple optocoupler: Opto1-03



## Application

The optocoupler Opto1-03 is applied for an effective protection of signal lines of e.g. PLC control systems against overvoltages and interferences. This is achieved through the galvanic isolation of the signals at the integrated optocouplers.

These unallowable overvoltages can arise from wiring errors. Also inappropriate measurements in a not de-energized state of the control system can lead to overvoltages at the input terminals of the PLC. A common cable routing of high voltage lines and PLC control lines, with poor or damaged insulation can as well lead to interferences or destroy the input circuitry of the PLC.

Because of the integrated power supply this quadruple optocoupler has very small dimensions, compared to 4 single optocouplers with external power supplies. All necessary interconnections, like the looping through of the voltage supply, are already realized. This reduces the expenditure of wiring.

## Functional principle

The inverted optocoupler is construed as switchable voltage source with galvanic isolated input.

In this guadruple optocoupler 4 switches (S) put out the states of closed and open using transistor switches (TS) at the outputs, which are galvanically isolated from the inputs.

The Opto1-03 has an own internal power supply, whose terminal +24V has to be connected with the 4 switches. The switches are connected with the input terminals IN1 - IN4.

The transistor switches, which are galvanically isolated from the input circuit, need a postive voltage at the OUT+ terminal. This voltage is connected to the outputs OUT1 - OUT4, if the dedicated switch at the input is closed. The switching voltage at the input is 24VDC.

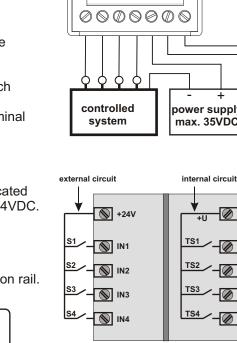
## Design

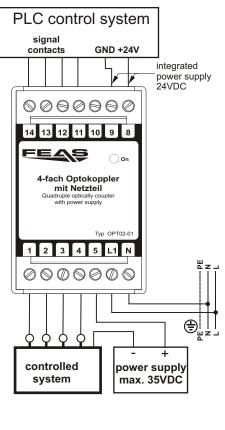
Completly embedded with resin in a plastics housing for mounting on rail.



Please read the data sheets and the user manual for further information

D - 22905 AHRENSBURG telefax: +49 4102 40930





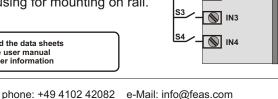
OUT+

OUT1

OUT2

OUT3

OUT4



internet: www.feas.com